

Supplementary Information As at 30 June 2011 (unless otherwise stated)

CONTENTS

Figure 1 :	Occupancy history of the Parks	2
Figure 2 :	Retention history of the Portfolio	3
Figure 3 :	Gearing (Loan to Value) history	3
Figure 4 :	Change of SBA	3
Figure 5 :	Tenant Sector by Percentage of Base Rent	4
Figure 6 :	Tenants' Country Origin by Percentage of Base Rent	5
Figure 7 :	Tenants' Company Structure by Percentage of Base Rent	6
Figure 8 :	Tenants' Company Core Business by Percentage of Base Rent	7
Glossary		9

Figure 1 : Occupancy History of the Parks

		SBA	Occupancy as at				
No.	Exisiting Portfolio	(mil sft)	30-Jun-10	30-Sep-10	31-Dec-10	31-Mar-11	30-Jun-11
1	International Tech Park Bangalore	1.81	98%	99%	99%	99%	99%
2	International Tech Park Chennai	1.23	97%	97%	99%	97%	98%
3	The V	1.28	93%	94%	94%	93%	92% ¹
4	CyberPearl	0.43	99%	100%	100%	100%	90%¹
	Portfolio	4.75	97%	97%	98%²	97%²	96%²
	SBA		Occupancy as at				
No.	New Buildings	(mil sft)	30-Jun-10	30-Sep-10	31-Dec-10	31-Mar-11	30-Jun-11
1	Zenith	0.74			28 %³	33%³	60%³
2	Park Square	0.45			49%³	61%³	73%³
3	Voyager	0.54					68% ³

Occupancy does not include committed leases which commence after 30 June 2011. The committed occupancy for The V and CyberPearl are 97% and 95% respectively, as at 30 June 2011.

Occupancy does not include that of the new buildings, Zenith, Park Square and Voyager. The committed leases signed for Zenith, Park Square and Voyager were 60%, 73% and 68% respectively, as at 30 June 2011.

Includes committed leases for which security deposits had been collected but possession of unit had not taken place. Additional commitments had been signed for Zenith and Park Square after 30 June 2011, resulting in commitment levels of 74% and 76% respectively as at 27 July 2011.

Figure 2 : Retention History of the Portfolio

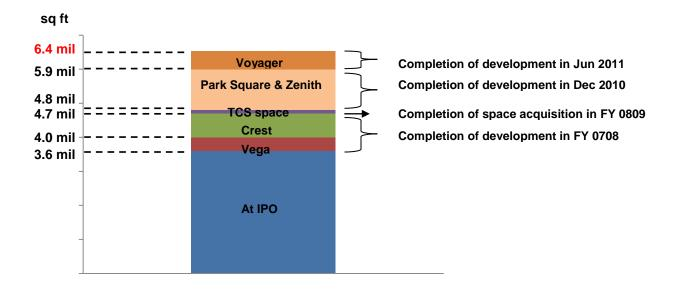
	SBA	Year To Date Retention Rate as at				
Parks	(mil sft)	30-Jun-10	30-Sep-10	31-Dec-10	31-Mar-11	30-Jun-11
Portfolio	5.94	35% ¹	64%	63%	63%	78%²

Drop in retention rate was mainly due to a tenant vacating 75,000 sq ft of space at The V, which accounted for 39% of the leases expired / terminated during the quarter. To date, 65,500 sq ft of this space has been leased while the balance is actively being marketed.

Figure 3 : Gearing (Loan-to-Value) History

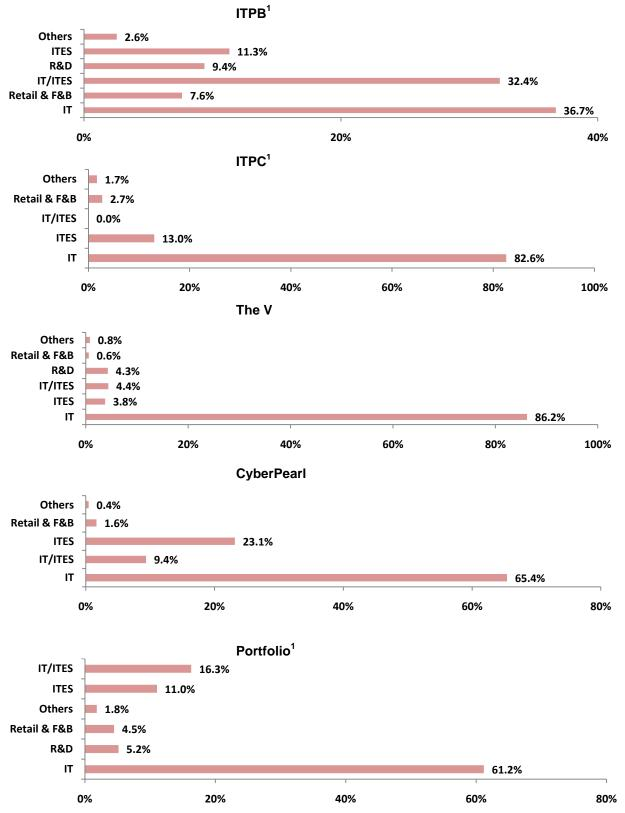
Consolidated Gearing as at							
31-Mar-10	30-Jun-10	30-Sep-10	31-Dec-10	31-Mar-11	30-Jun-11		
19%	21%	21%	19%	18%	22%		

Figure 4 : Change in SBA



² As at Q1 FY1112, about 197,000 sq ft of forward leasing was concluded.

Figure 5: Tenant Sector by Percentage of Monthly Base Rent

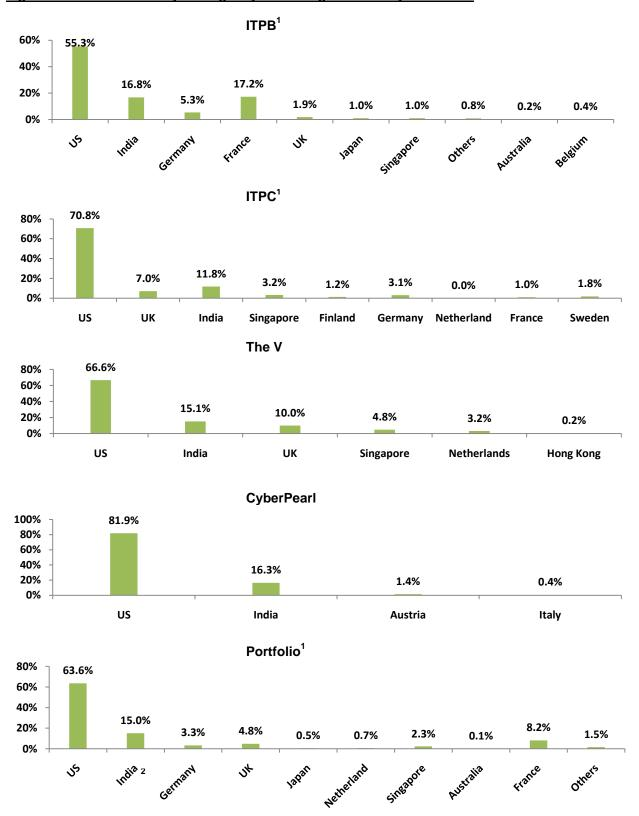


Notes:

* Figures may not add up to 100% due to rounding

¹ Includes newly completed buildings -Park Square & Voyager in ITPB and Zenith in ITPC

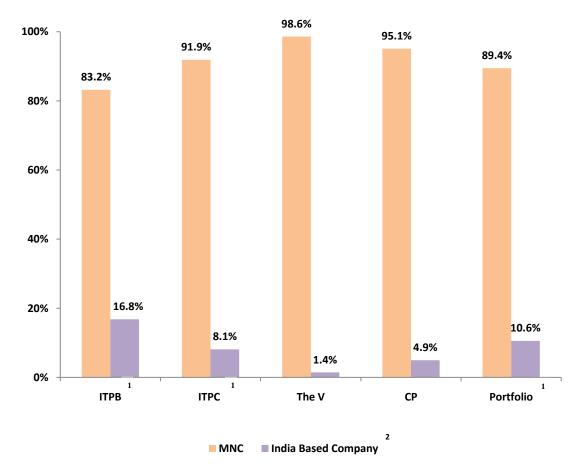
Figure 6: Tenants' Country of Origin by Percentage of Monthly Base Rent



Notes:

- ¹ Includes newly completed buildings -Park Square & Voyager in ITPB and Zenith in ITPC
- ² Comprises Indian companies with operations within India and/or offshore
- * Figures may not add up to 100% due to rounding

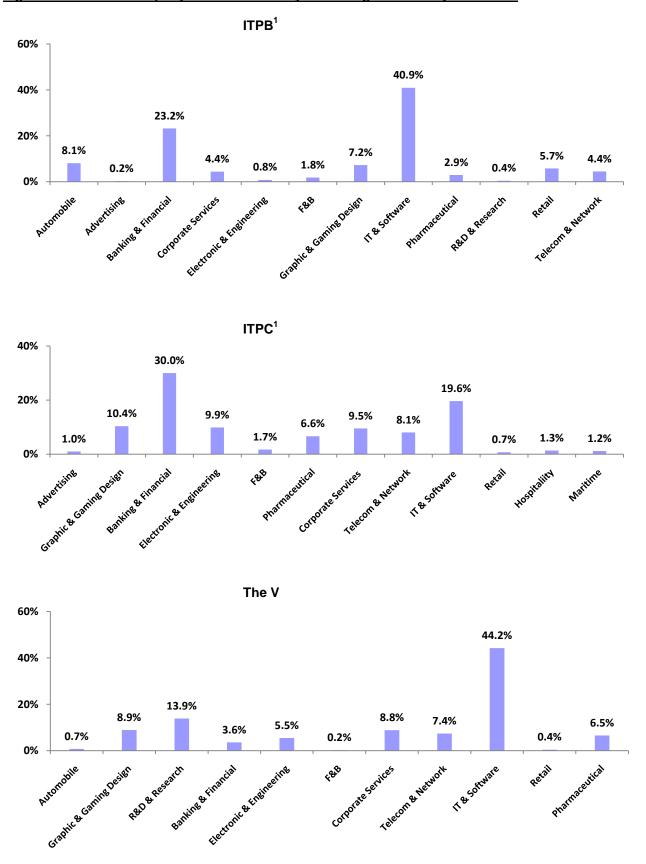
Figure 7: Tenants' Company Structure by Percentage of Monthly Base Rent



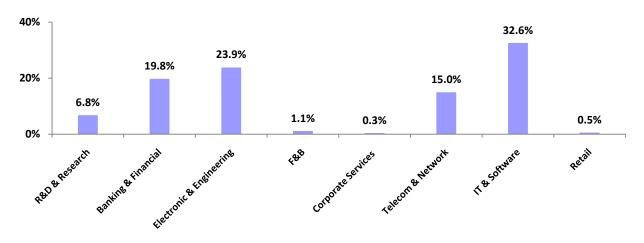
Note:

Includes newly completed buildings -Park Square & Voyager in ITPB and Zenith in ITPC
 Comprises Indian companies with operations within India only

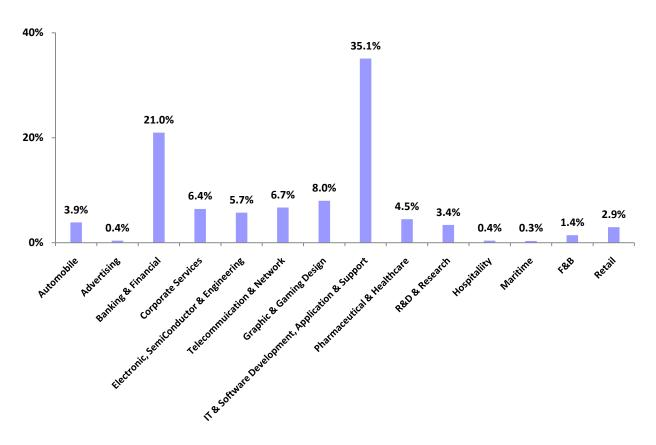
Figure 8: Tenants' Company Core Business by Percentage of Monthly Base Rent



CyberPearl



Portfolio¹



Notes:

Includes newly completed buildings -Park Square & Voyager in ITPB and Zenith in ITPC
 Figures may not add up to 100% due to rounding

GLOSSARY

CP CyberPearl, Hyderabad, located at Hitec City Layout,

Madhapur, Hyderabad 500081

F&B Food and beverage

IT Information technology

ITES IT enabled services (includes various services ranging

from call centres, claims processing, medical transcription, e-CRM, SCM to back-office operations such as accounting, data processing, and data mining)

ITPB International Tech Park, Bangalore, located at Whitefield

Road, Bangalore 560066

ITPC International Tech Park, Chennai, located at Tharamani

Road, Chennai 600013

R&D Research and development

SBA or Super Built-up Area In relation to a property, means the sum of the floor area

enclosed within the walls, the area occupied by the walls, and the common areas such as the lobbies, lift shafts, toilets and staircases of that property, and in

respect of which rent is payable

The V, Hyderabad, located at IT Park, Software Units

Layout, Madhapur, Hyderabad 500081

UK United Kingdom

US United State of America